

KENDALL CABIN 3 Bdrm, 2.5 Bath

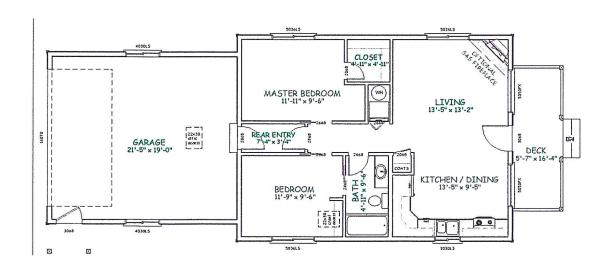
Living Area 1370 sq ft

Garage 465 sq ft

Deck 224 sq ft



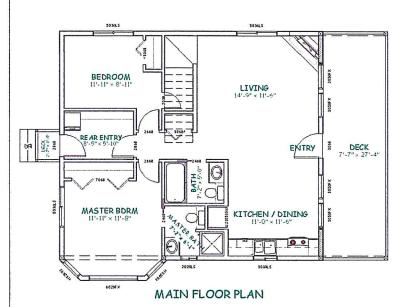


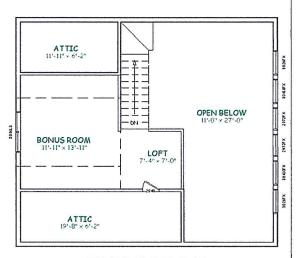


FELSEN CABIN 2 Bdrm, 1 Bath


Living Area 768 sq ft Garage 440 sq ft Deck 102 sq ft








SECOND FLOOR PLAN

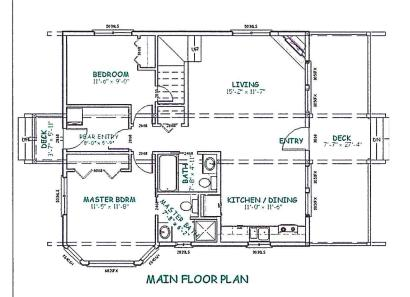


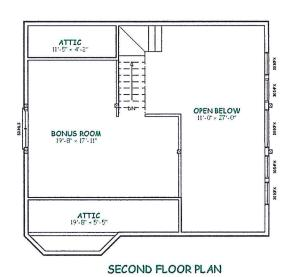



THE CASCADE 3 Bdrm, 2 Bath

Living Area 1157 sq ft Deck 237 sq ft







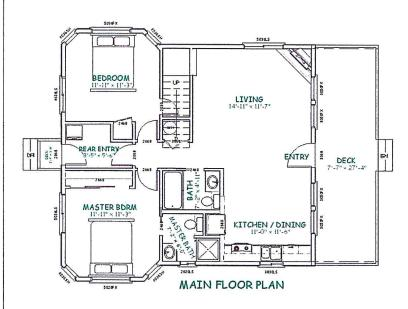


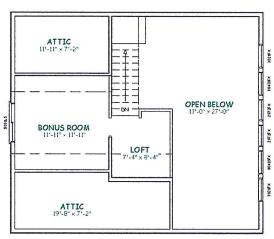


EDELWEISS 3 Bdrm, 2 Bath


Living Area 1232 sq ft Deck 251 sq ft








SECOND FLOOR PLAN



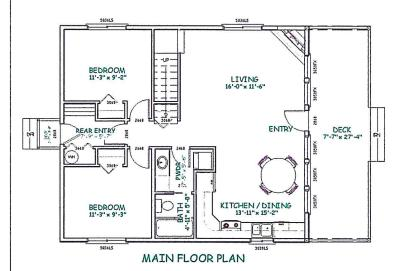


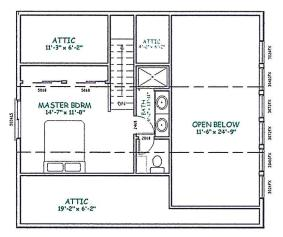
SUNRISE 3 Bdrm, 2 Bath

Living Area 1159 sq ft

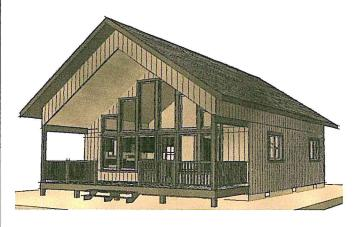
Deck 236 sq ft








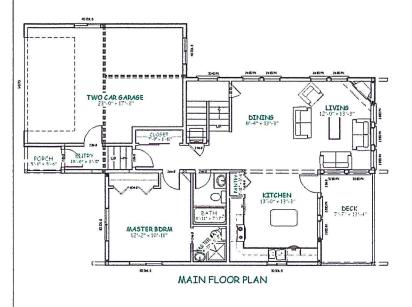
SECOND FLOOR PLAN

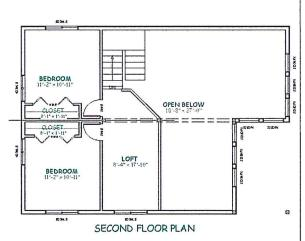




ALPINE 3 Bdrm, 2 Bath Living Area 1159 sq ft Deck 236 sq ft











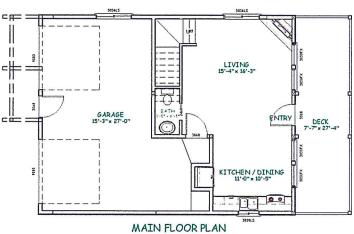
CHICKAMIN 3 Bdrm, 2 Bath

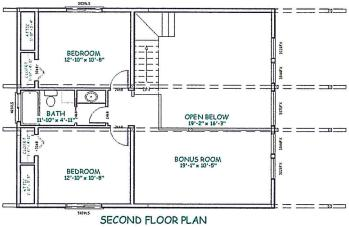
Living Area 1434 sq ft

Deck 132 sq ft

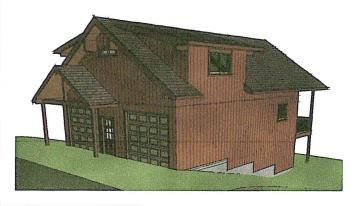
MONTGOMERY BUILDING DESIGN LLC www.montgomery building design llc.com509-674-5194 FAMILY UTILITY GARAGE 38'-10" × 13'-3" BEDROOM 2 LOWER FLOOR PLAN LIVING 15'-11" × 13'-4" DECK # REAR ENTRY DECK "-11" × 2" ENTRY WALK IN CLOSE ATTIC 12:-11" × 6'-6' MASTER BORM OPEN BELOW 12'-11" + 25'-0" MAIN FLOOR PLAN BEDROOM 3 LOFT -5" x 10"-10" ATTIC UPPER FLOOR PLAN BONANZA 3 Bdrm, 2 Bath Living Area 1695 sq ft Deck 334 sq ft







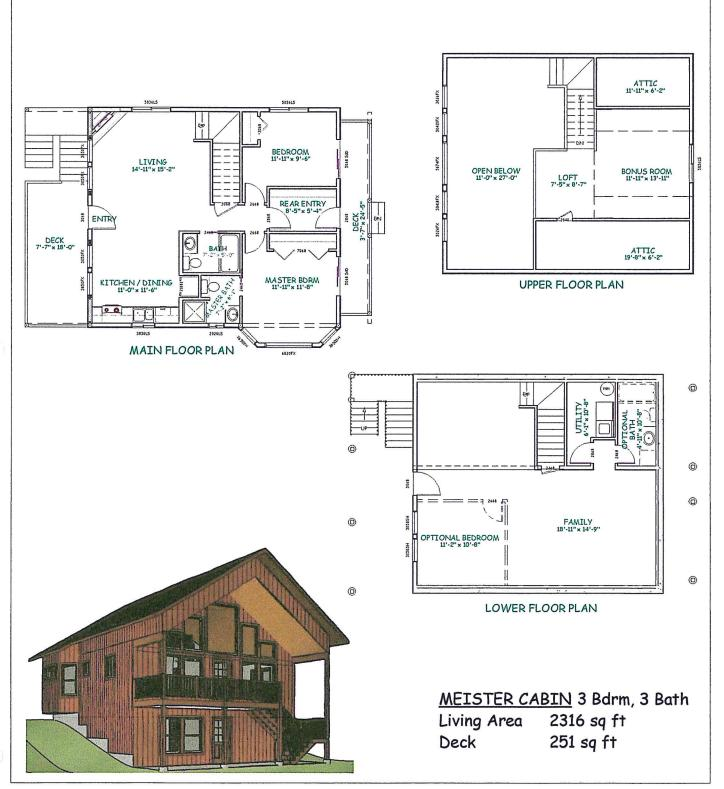




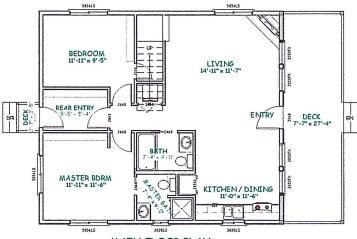
DODGE CABIN 3 Bdrm, 2 Bath

Living Area 1154 sq ft
Deck 224 sq ft

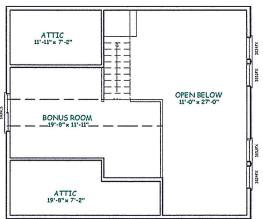









MAIN FLOOR PLAN



SECOND FLOOR PLAN

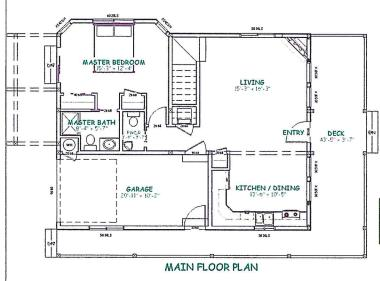




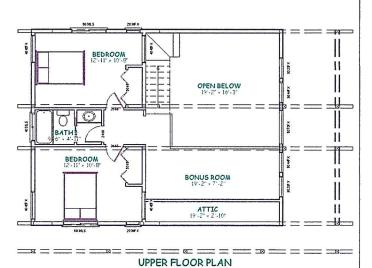
RAMPART CABIN 2 or 3 Bdrm, 2 Bath

Living Area 1129 sq ft Deck 236 sq ft





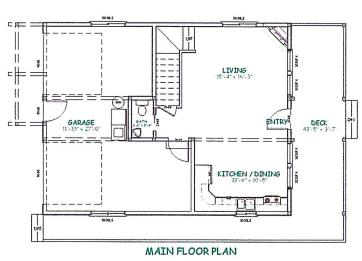





THE THUNDERBIRD 3 Bdrm, 2.5 Bath

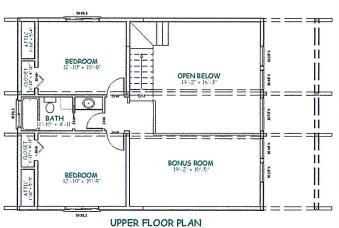
Living Area 1427 sq ft
Deck 402 sq ft
Garage 231 sq ft










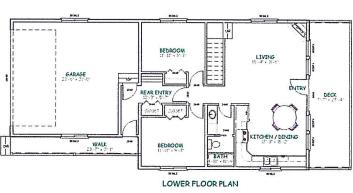


PACIFIC CABIN 3 Bdrm, 1.5 Bath


Living Area 1149 sq ft Deck 402 sq ft Garage 482 sq ft











SESSEL CABIN 3 Bdrm, 2 Bath

Living Area 1410 sq ft

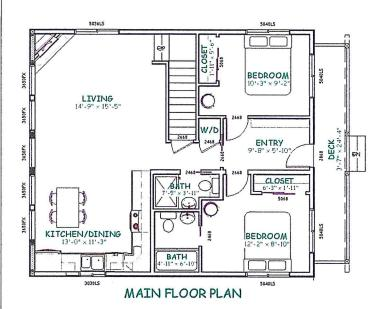
Deck

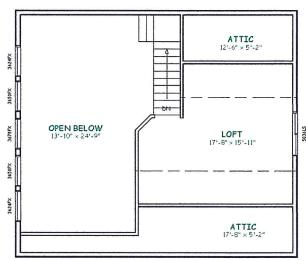
308 sq ft


Garage

490 sq ft

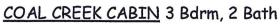












Living Area 1159 sq ft
Deck 101 sq ft

